

ACM-WAVE-PLUS Meter Data Sheet

The ACM-WAVE-PLUS collects, outputs and stores instantaneous current velocity data in three dimensions along with 3-axis compass data, 2-axis tilt data, temperature data and data on wave statistics and tides. The device can also be configured to log up to two auxiliary inputs from external sensors (e.g. pH, Fluorometer, Transmissometer) and can be equipped with an optional CTD module.

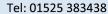


ACM-WAVE-PLUS with current, temperature and depth sensor.

Current velocity is detected by FSI's enhanced ACM-PLUS acoustic current meter technology which measures the current velocity in 3 dimensions using four acoustic transducers. The transducers are in close proximity and measure the current in a self-contained environment so they are not dependent on reflections from particles or other surfaces like the traditional Doppler current profiler. This enables very good data in applications where ADCPs have trouble such as very clear or still water, shallow water, or at deep depths.

Wave and tide data are measured by a high accuracy, micro-machined silicon pressure sensor, and can be recorded raw or processed automatically by the software to output wave statistics, including wave height, peak frequency, average period, max period and tide. A 3-axis compass measures the Earth's magnetic field and a 2 axis tilt sensor measures tilt. The compass and tilt readings can be used in the current direction calculations to produce velocity readings in North, East and Up rather than X, Y and Z.

The instrument can be deployed in a multiple-mode format to allow continuous data collection (1-5 Hz), periodic burst sampling or long term averaging. Burst mode outputs and stores data at one of five sampling rates for specified periods at specified intervals. The burst data can be interleaved with the vector averaged current velocity and tilt data





to provide an efficient data collection method.

There is also the option to view real time data on a monitor or graphical dashboard using ACM-ProPlus software which is also used to configure the system and download the data.

The ACM-WAVE-PLUS includes advanced standard features such as extended on-board data memory, fast download capability, high accuracy real-time clock and high speed data sampling.

Features

- High-accuracy wave data, precise pressure sensor
- Built-in 3-Axis ACM with excellent low-velocity resolution
- Electronic magneto-resistive compass, 2-axis tilt sensor
- Fast Data Sampling up to 5 Hz; Fast Data Download
- · Long-term data logging to 2 GigaByte internal memory
- Built-in High Accuracy real-time clock
- 1.5-ton working strength mooring frame standard; optional 5-ton mooring frame
- Optional conductivity, temperature, pressure sensor package (CTD) may be added

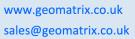
Parameter	Type	Range	Accuracy	Resolution
Pressure (Wave Height):	Silicon Micro- machined	0-50 PSIA (23m max depth)	±0.01% full scale	0.145 x10-3
Velocity:	Acoustic	0 to 600 cm/s	≤ 1%±0. 5 cm/s	0.01 cm/s
Direction:	3 Axis Magnetometer	0 to 360°	±2°	0.01°
Tilt:	2 Axis Accelerometer	0 to 30°	0.5°	0.01°
Temperature:	Semiconductor	-2 to 35°C	0.5°C	0.01°C

Parameter	Range	Accuracy	Resolution	Stability
Conductivity (mS/cm):	0 to 70	±0.01	.001	±0.0005 per month
Temperature (Celsius):	-5 to 32° ITS-90	±0.01°	.001°	±0.0005° per month
Pressure (dBar):	0 to 200 dBar	±0.1% full scale	0.01% full scale	±0.01% per month
Specification subject to cl	hange without notice.			•

Product Dimensions

Physical	Dimensions (L x W x H)	Weight
(instrument only)	25cm x 25cm x 100cm (5 ton frame)	12kg

Technical Specifications



Tel: 01525 383438



External Power: 8 to 32VDC.

Current Draw: Typical 60 mA at 1 Hz sample rate; Sleep 1.0 mA battery, 3.5 mA external

power.

Battery Power: Alkaline 5 D Cell Welded Pack, 10 AHR.

Memory: 2.0GB Standard.

Sampling Modes: Continuous, Interval, and Delayed Start (continuous or interval).

Sample Rate: 5 Hz Maximum.

Vector Averaging Period: User Selectable up to 59 Min:59 Sec.

Real Time Clock: Programmable High Accuracy Sampling/Low-power Mode.

Clock Stability: +/- 2ppm (0-40 degrees C); +/-4ppm (-40 degrees C to +85 degrees C).

Input Channels: Two (2) 0-5V DC Input Channels with 12 bit A/D resolution available for external

sensor input, such as; Transmissometer, DO, OBS, etc. (Regulated 12 VDC

1.5W provided to power external sensors)

Depth Rating: 200m Epoxy Housing Standard.

Mooring Frame: 1.5 Ton 316 Stainless Steel Mooring Frame.

5 Ton 316 Stainless Steel Mooring Frame.

Gallery



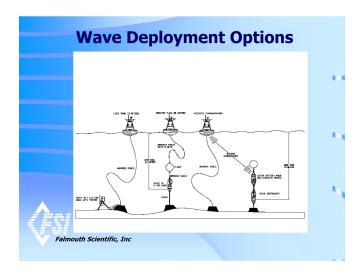


ACM-PLUS with 200m epoxy housing and 1.5 Ton mooring frame.



ACM-PLUS with 200m epoxy housing and 5 Ton mooring frame and CTD.





Example ACM deployment methods.



ACM Wave Plus with CTD, auxiliary port and 15 ton frame.



ACM Wave Plus CTD,

Tel: 01525 383438





ACM Wave Plus look at CTD and auxiliary port bulk head.